

# FIBA POST GAME REPORT

BRA vs SRB GP210 2023 FIBA U19 WC HUNGARY



# **Contents**

| Note about the data               | 3  |
|-----------------------------------|----|
| Global Evaluation                 |    |
| Quality and Consistency           | 4  |
| Game Information                  | 5  |
| Calls Summary vs Referee          | 6  |
| Calls vs Teams                    |    |
| Calls vs Referee                  | 8  |
| Play Situations Break-down        | 9  |
| Call Average vs Game              |    |
| Calls vs Zone and Position        | 11 |
| IRS vs Game                       | 12 |
| Regular Call vs L2M & OT Accuracy | 13 |



## Note about the data

The purpose of this report is to share OFFICIATING DATA with our referees. The intellectual property contained herein is the sole property of the FIBA Refereeing Department and must not be publicized. It is provided strictly FOR YOUR PERSONAL INFORMATION. Thank you for not sharing this information outside of the referee team.

The data and statistics presented can be modified when reviewed by FIBA Refereeing Department. The latest version of the data will be used as a basis for individual and global assessments during a competition. It will also be used to detect any deviations. The data only pertains to the calls made by the referees, whether they are negative or positive, and doesn't reflect a global assessment. This report is only one part of all the variables used by FIBA Refereeing Department to help the referees to improve and grow.

Data is useful for FIBA Officiating because it provides a means to justify the quality of our calls. Numbers are not subjective. They are unquestionable fact that can be used as compelling arguments against complaints made by:

- Teams; Delegation members, Coaches, Players.
- Media
- Other estates

## **Global Evaluation**

To obtain a final global assessment of referee performance during a game or competition, some non-tangible variables must be taken into consideration. Data is never an absolute within the context of an overall assessment, but it helps. The interpretation of the data is left to the discretion of the people responsible for the evaluation.

Most importantly, data can be used to:

- Improve referees' personal officiating skills.
- Create/adapt different training methods.
- Secure FIBA standard criteria.
- Know your level compared to FIBA standard



# **Quality & consistency**

FIBA's Referee Department is continuously working to improve the coordination, quality, and consistency of our work. In order to attain this goal, the following people are key:





#### **Game Information**

|        | 2023 FIBA U19 WC HUNGARY |        |            |       |          |        |  |  |  |  |  |  |
|--------|--------------------------|--------|------------|-------|----------|--------|--|--|--|--|--|--|
|        | GP · GP210               |        |            |       |          |        |  |  |  |  |  |  |
|        | 12:30 25/0               | 6/2023 |            |       | DEBRECEN |        |  |  |  |  |  |  |
|        | %                        | Total  | Calls      | Total | %        |        |  |  |  |  |  |  |
| Brazil | N/A                      | 23     | Fouls      | 21    | N/A      | Serbia |  |  |  |  |  |  |
|        | N/A                      | 16     | Violations | 18    | N/A      |        |  |  |  |  |  |  |
| BRA    | N/A                      | 13     | OOB        | 13    | N/A      | SRB    |  |  |  |  |  |  |
| 72     | N/A                      | 0      | Fake       | 0     | N/A      | 74     |  |  |  |  |  |  |
|        | N/A                      | 0      | DOG        | 0     | N/A      |        |  |  |  |  |  |  |
|        | N/A                      | 39     | Total      | 39    | N/A      |        |  |  |  |  |  |  |

| Quarters   | Quar | ter 1 | Quar | ter 2 | Quar | ter 3 | Quarter 4  |    | TOTAL |      |
|------------|------|-------|------|-------|------|-------|------------|----|-------|------|
| Score      | 22   | 21    | 15   | 21    | 14   | 11    | 21         | 21 | 72    | 74   |
| Duration   | 00:2 | 3:53  | 00:2 | 7:14  | 00:2 | 1:05  | 1:05 00:30 |    | 01:4  | 3:01 |
| Fouls      | 5    | 5     | 6    | 4     | 6    | 7     | 6          | 5  | 23    | 21   |
| Violations | 7    | 2     | 3    | 9     | 2    | 5     | 4          | 2  | 16    | 18   |
| OOB        | 6    | 2     | 3    | 6     | 0    | 4     | 4          | 1  | 13    | 13   |
| Fake       | 0    | 0     | 0    | 0     | 0    | 0     | 0          | 0  | 0     | 0    |
| DOG        | 0    | 0     | 0    | 0     | 0    | 0     | 0          | 0  | 0     | 0    |
|            |      |       |      |       |      |       |            |    |       |      |

|                                     | REFEREEING STAFF          |                   |
|-------------------------------------|---------------------------|-------------------|
| GARCIA NIEVES, Daniel Alberto (VEN) | GEDVILAS, Gvidas<br>(LTU) | YU, Jung<br>(TPE) |
|                                     |                           |                   |





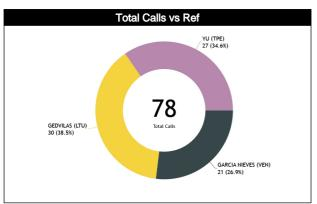


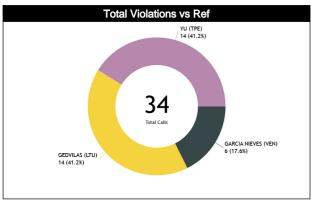
| Referee Instructor      | Stand-by Referee Instructor | Video Operator            |
|-------------------------|-----------------------------|---------------------------|
| UEDA, Atsuhiro<br>(JPN) | N/A                         | KAUPPINEN, Hannu<br>(FIN) |

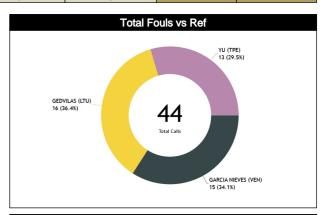


## Calls Summary vs Referee

| Types/Referees       | CC               | U1                | U2                | TOTAL             | CHAMPIONSHIP | FIBA     |
|----------------------|------------------|-------------------|-------------------|-------------------|--------------|----------|
| CALLS                | 15 (71%) 6 (29%) | 12 (40%) 18 (60%) | 12 (44%) 15 (56%) | 39 (50%) 39 (50%) | 0            | 0        |
| 371223               | 21 (27%)         | 30 (38%)          | 27 (35%)          | 78                |              |          |
| FOULS                | 10 (67%) 5 (33%) | 7 (44%) 9 (56%)   | 6 (46%) 7 (54%)   | 23 (52%) 21 (48%) | 0            | 0        |
| 1 0020               | 15 (34%)         | 16 (36%)          | 13 (30%)          | 44                |              |          |
| DEFENSIVE            | 9 (64%) 5 (36%)  | 6 (40%) 9 (60%)   | 6 (55%) 5 (45%)   | 21 (53%) 19 (48%) | 0            | 0        |
| DEI ERONE            | 14 (35%)         | 15 (38%)          | 11 (28%)          | 40                |              |          |
| OFFENSIVE            | 1 (100%) 0       | 1 (100%) 0        | 0 2 (100%)        | 2 (50%) 2 (50%)   | 0            | 0        |
| 0112110112           | 1 (25%)          | 1 (25%)           | 2 (50%)           | 4                 |              |          |
| DOUBLE FOUL          | 1 (100%) 0       | 0 0               | 0 0               | 1 (100%) 0        | 0            | 0        |
| 200221002            | 1 (100%)         | 0                 | 0                 | 1                 |              |          |
| UNSPORTSMANLIKE      | 1 (100%) 0       | 0 0               | 0 0               | 1 (100%) 0        | 0            | 0        |
| ONO! ON ! ON ! WEINE | 1 (100%)         | 0                 | 0                 | 1                 |              |          |
| TECHNICAL            | 0 0              | 0 0               | 0 0               | 0 0               | 0            | 0        |
| 72071110712          | 0                | 0                 | 0                 | 0                 |              |          |
| DISQUALIFYING        | 9 (64%) 5 (36%)  | 6 (40%) 9 (60%)   | 6 (46%) 7 (54%)   | 21 (50%) 21 (50%) | 0            | 0        |
| DIOGONEII TIIVO      | 14 (33%)         | 15 (36%)          | 13 (31%)          | 42                | •            |          |
| ООВ                  | 1 (100%) 0       | 1 (100%) 0        | 0 0               | 2 (100%) 0        | 0            | 0        |
|                      | 1 (50%)          | 1 (50%)           | 0                 | 2                 |              |          |
| STEP ON SIDE LINE    | 5 (83%) 1 (17%)  | 5 (36%) 9 (64%)   | 6 (43%) 8 (57%)   | 16 (47%) 18 (53%) | 0            | 0        |
| STEI ON SIDE EINE    | 6 (18%)          | 14 (41%)          | 14 (41%)          | 34                | · ·          |          |
| OTHER                | 0 0              | 0 1 (100%)        | 0 0               | 0 1 (100%)        | 0            | 0        |
| OTTLER               | 0                | 1 (100%)          | 0                 | 1                 | •            | · ·      |
| VIOLATIONS           | 5 (83%) 1 (17%)  | 5 (38%) 8 (62%)   | 6 (43%) 8 (57%)   | 16 (48%) 17 (52%) | 0            | 0        |
| VIOLATIONS           | 6 (18%)          | 13 (39%)          | 14 (42%)          | 33                | · ·          | <u> </u> |
| TRAVELING            | 3 (75%) 1 (25%)  | 4 (40%) 6 (60%)   | 6 (50%) 6 (50%)   | 13 (50%) 13 (50%) | 0            | 0        |
| TRAVELING            | 4 (15%)          | 10 (38%)          | 12 (46%)          | 26                | •            | <u> </u> |
| OTHER                | 0 0              | 0 0               | 0 0               | 0 0               | 0            | 0        |
| OTHER                | 0                | 0                 | 0                 | 0                 | U            | U        |
| Fake                 | 0 0              | 0 0               | 0 0               | 0 0               | 0            | 0        |
| rake                 | 0                | 0                 | 0                 | 0                 | 0            | 0        |
| DOG                  | 0 0              | 0 0               | 0 0               | 0 0               | 0            | 0        |
| DOG                  | 0                | 0                 | 0                 | 0                 | 0            | 0        |
| IRS                  | 0 0              | 0 0               | 0 0               | 0 0               | 0            | 0        |
| IKS                  | 0                | 0                 | 0                 | 0                 | 0            | 0        |
| HCC                  | 0 0              | 0 0               | 0 0               | 0 0               | 0            | 0        |
| - HCC                | 0                | 0                 | 0                 | 0                 | 0            | •        |





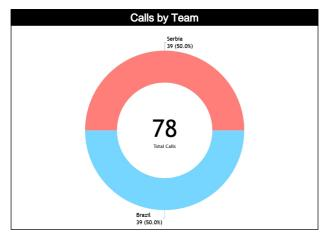


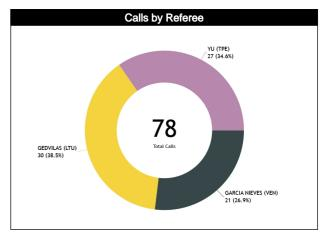


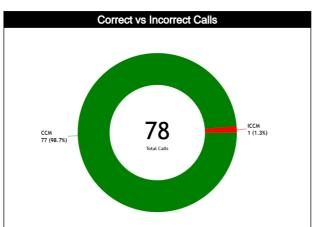


#### Calls vs Team

| Re | f Teams                                |         |         | BRA     | · 72  |       |      |          |         | SRB     | · 74  |           |      |         |         | ТОТ     | ALS   |       |      |        |      |
|----|--|---------|---------|---------|-------|-------|------|----------|---------|---------|-------|-----------|------|---------|---------|---------|-------|-------|------|--------|------|
| S  | Assessment                             | Correct | Incorre | Inconcl | L2M C | L2M I | L2M? | Correct  | Incorre | Inconcl | L2M C | L2M I     | L2M? | Correct | Incorre | Inconcl | L2M C | L2M I | L2M? |        |      |
| cc | GARCIA NIEVES, Daniel<br>Alberto (VEN) | 15      | N/A     | N/A     | 2     | N/A   | N/A  | 6        | N/A     | N/A     | 2     | N/A       | N/A  | 21      | N/A     | N/A     | 4     | N/A   | N/A  | CHAMP. | FIBA |
| U1 | GEDVILAS, Gvidas (LTU)                 | 12      | N/A     | N/A     | 1     | N/A   | N/A  | 18       | N/A     | N/A     | 3     | N/A       | N/A  | 30      | N/A     | N/A     | 4     | N/A   | N/A  | AVG    | AVG  |
| U2 | YU, Jung (TPE)                         | 12      | N/A     | N/A     | 1     | N/A   | N/A  | 15       | N/A     | N/A     | 0     | N/A       | N/A  | 27      | N/A     | N/A     | 1     | N/A   | N/A  |        |      |
|    | TOTAL                                  |         |         | 39 (5   | 50%)  |       |      | 39 (50%) |         |         |       | 78 (100%) |      |         |         | 0.0     | 0.0   |       |      |        |      |
|    | CORRECT                                |         |         | N.      | /A    |       |      | N/A      |         |         |       | N/A       |      |         |         | 0.0     | 0.0   |       |      |        |      |
|    | INCORRECT                              |         |         | N.      | /A    |       |      |          | N/A     |         |       |           | N/A  |         |         |         |       | 0.0   | 0.0  |        |      |
|    | INCONCLUSIVE                           |         |         | N.      | /A    |       |      |          |         | N.      | /A    |           |      | N/A     |         |         |       |       | 0.0  | 0.0    |      |
|    | L2M C                                  | N/A     |         |         |       |       | N.   | /A       |         |         |       |           | N.   | /A      |         |         | 0.0   | 0.0   |      |        |      |
|    | L2M I                                  | N/A     |         |         |       |       | N/A  |          |         |         | N/A   |           |      |         |         | 0.0     | 0.0   |       |      |        |      |
|    | L2M?                                   |         |         | N.      | /A    |       |      |          |         | N.      | /A    |           |      |         |         | N.      | /A    |       |      | 0.0    | 0.0  |



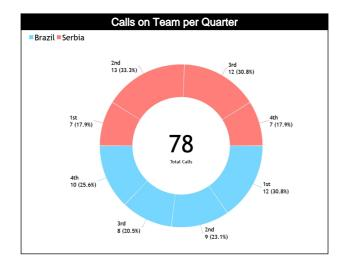


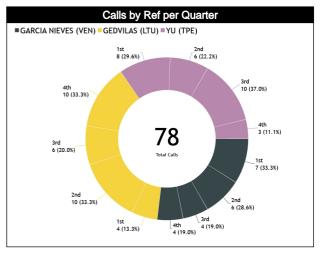




#### Calls vs Referee

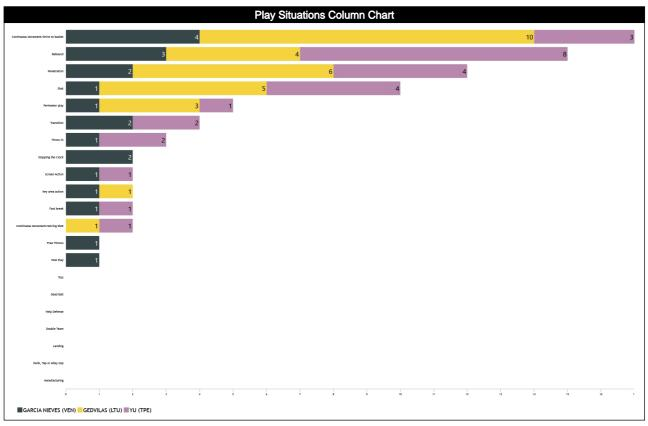
| Quarters                        | Quai            | rter 1         | Quar            | ter 2          | Quai           | ter 3          |                | Quarter 4 |         | TOTAL            |
|---------------------------------|-----------------|----------------|-----------------|----------------|----------------|----------------|----------------|-----------|---------|------------------|
| 3 Referees                      | 5'              | 10'            | 5'              | 10'            | 5'             | 10'            | 5'             | 10'       | Last 2' | TUTAL            |
| GARCIA NIEVES<br>Daniel Alberto | 1<br>100% 0     | 4 2<br>67% 33% | 5 1<br>83% 17%  | 3 1<br>75% 25% | 0 0            | 2<br>50% 50%   | 2 2<br>50% 50% | 0 0       | 0 0     | 17 8<br>68% 32%  |
| (VEN)                           | 1<br>4%         | 6<br>24%       | 6<br>24%        | 4<br>16%       | 0              | 4<br>16%       | 4<br>16%       | 0         | 0       | 25<br>29%        |
| GEDVILAS<br>Guidas              | 1 1<br>50% 50%  | 0 2<br>100%    | 3 7<br>30% 70%  | 3 3<br>50% 50% | 2 1<br>67% 33% | 3 4<br>43% 57% | 1 3<br>25% 75% | 0 0       | 0 0     | 13 21<br>38% 62% |
| Gvidas<br>(LTU)                 | 2<br>6% 2<br>6% |                | 10 6<br>29% 18% |                | 3<br>9%        | 7<br>21%       | 4<br>12%       | 0         | 0       | 34<br>39%        |
| YU Jung<br>(TPE)                | 3 1<br>75% 25%  | 3 1<br>75% 25% | 1 5<br>17% 83%  | 2 8<br>20% 80% | 2<br>100% 0    | 1<br>100% 0    | 1<br>100% 0    | 0 0       | 0 0     | 13 15<br>46% 54% |
| (TPE)                           | 4<br>14%        | 4<br>14%       | 6<br>21%        | 10<br>36%      | 2<br>7%        | 1<br>4%        | 1<br>4%        | 0         | 0       | 28<br>32%        |
| TOTAL                           | 5 2<br>71% 29%  | 7 5<br>58% 42% | 9 13<br>41% 59% | 8<br>40% 60%   | 4 1<br>80% 20% | 6 6<br>50% 50% | 4 5<br>44% 56% | 0 0       | 0 0     | 43<br>49% 51%    |
| TOTAL                           | 7<br>8%         | 12<br>14%      | 22<br>25%       | 20<br>23%      | 5<br>6%        | 12<br>14%      | 9<br>10%       | 0         | 0       | 87               |







# **Play Situations Break-down**



| Play Situations Table               |                  |                     |     |              |        |          |     |      |  |  |  |  |  |
|-------------------------------------|------------------|---------------------|-----|--------------|--------|----------|-----|------|--|--|--|--|--|
| Concepts                            | GARCIA NIEVES, D | anlel Alberto (VEN) |     | Gvidas (LTU) | YV, Ju | ng (TPE) | То  | tals |  |  |  |  |  |
|                                     | BRA              | SRB                 | BRA | SRB          | BRA    | SRB      | BRA | SRB  |  |  |  |  |  |
| Continuous Movement/Drive to basket | 2                | 2                   | 5   | 5            | 2      | 1        | 9   | 8    |  |  |  |  |  |
| Continuous Movement/Moving Shot     | 0                | 0                   | 1   | 0            | o      | 1        | 1   | 1    |  |  |  |  |  |
| Shot                                | 0                | 1                   | 1   | 4            | 2      | 2        | 3   | 7    |  |  |  |  |  |
| Manufacturing                       | 0                | 0                   | 0   | 0            | 0      | 0        | 0   | 0    |  |  |  |  |  |
| Dunk, Tap or Alley oop              | 0                | 0                   | 0   | 0            | 0      | 0        | 0   | 0    |  |  |  |  |  |
| Landing                             | 0                | 0                   | 0   | 0            | 0      | 0        | 0   | 0    |  |  |  |  |  |
| Penetration                         | 2                | 0                   | 3   | 3            | 3      | 1        | 8   | 4    |  |  |  |  |  |
| Perimeter play                      | 0                | 1                   | 1   | 2            | 0      | 1        | 1   | 4    |  |  |  |  |  |
| Fast break                          | 1                | 0                   | 0   | 0            | 0      | 1        | 1   | 1    |  |  |  |  |  |
| Transition                          | 2                | 0                   | 0   | 0            | 0      | 2        | 2   | 2    |  |  |  |  |  |
| Rebound                             | 2                | 1                   | 1   | 3            | 4      | 4        | 7   | 8    |  |  |  |  |  |
| Post Play                           | 1                | 0                   | 0   | 0            | 0      | 0        | 1   | 0    |  |  |  |  |  |
| Key area action                     | 1                | 0                   | 0   | 1            | 0      | 0        | 1   | 1    |  |  |  |  |  |
| Screen Action                       | 1                | 0                   | 0   | 0            | 0      | 1        | 1   | 1    |  |  |  |  |  |
| Double Team                         | 0                | 0                   | 0   | 0            | 0      | 0        | 0   | 0    |  |  |  |  |  |
| Help Defense                        | 0                | 0                   | 0   | 0            | 0      | 0        | 0   | 0    |  |  |  |  |  |
| Stopping the Clock                  | 1                | 1                   | 0   | 0            | 0      | 0        | 1   | 1    |  |  |  |  |  |
| Dead Ball                           | 0                | 0                   | 0   | 0            | 0      | 0        | 0   | 0    |  |  |  |  |  |
| Free Throws                         | 1                | 0                   | 0   | 0            | 0      | 0        | 1   | 0    |  |  |  |  |  |
| Throw-in                            | 1                | 0                   | 0   | 0            | 1      | 1        | 2   | 1    |  |  |  |  |  |
| Toss                                | 0                | 0                   | 0   | 0            | 0      | 0        | 0   | 0    |  |  |  |  |  |
| Totals                              | 15               | 6                   | 12  | 18           | 12     | 15       | 39  | 39   |  |  |  |  |  |

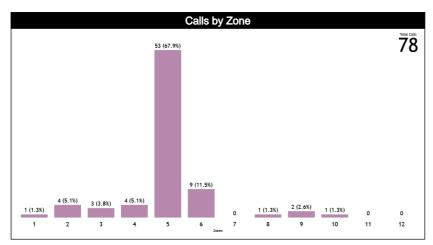


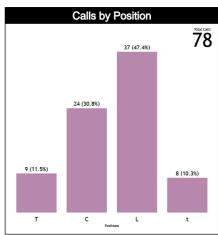
# **Call Average vs Game**



#### **Calls vs Zone and Position**

| Pos/Zone | Zone 1 | Zone 2  | Zone 3  | Zone 4  | Zone 5      | Zone 6  | Zone 7 | Zone 8  | Zone 9      | Zone 10 | Zone 11 | Zone 12 | TOTAL | CHAMP. | FIBA |
|----------|--------|---------|---------|---------|-------------|---------|--------|---------|-------------|---------|---------|---------|-------|--------|------|
| C1       | 1 (6%) | 1 (6%)  | 0 (0%)  | 0 (0%)  | 12<br>(75%) | 2 (13%) | 0 (0%) | 0 (0%)  | 0 (0%)      | 0 (0%)  | 0 (0%)  | 0 (0%)  | 16    | 0.0    | 0.0  |
| C3       | 0 (0%) | 0 (0%)  | 0 (0%)  | 0 (0%)  | 8<br>(100%) | 0 (0%)  | 0 (0%) | 0 (0%)  | 0 (0%)      | 0 (0%)  | 0 (0%)  | 0 (0%)  | 8     | 0.0    | 0.0  |
| T1       | 0 (0%) | 2 (40%) | 0 (0%)  | 0 (0%)  | 0 (0%)      | 3 (60%) | 0 (0%) | 0 (0%)  | 0 (0%)      | 0 (0%)  | 0 (0%)  | 0 (0%)  | 5     | 0.0    | 0.0  |
| Т3       | 0 (0%) | 1 (25%) | 0 (0%)  | 2 (50%) | 1 (25%)     | 0 (0%)  | 0 (0%) | 0 (0%)  | 0 (0%)      | 0 (0%)  | 0 (0%)  | 0 (0%)  | 4     | 0.0    | 0.0  |
| L4       | 0 (0%) | 0 (0%)  | 1 (7%)  | 0 (0%)  | 11<br>(79%) | 2 (14%) | 0 (0%) | 0 (0%)  | 0 (0%)      | 0 (0%)  | 0 (0%)  | 0 (0%)  | 14    | 0.0    | 0.0  |
| L5       | 0      | 0       | 0       | 0       | 0           | 0       | 0      | 0       | 0           | 0       | 0       | 0       | 0     | 0.0    | 0.0  |
| L6       | 0 (0%) | 0 (0%)  | 0 (0%)  | 1 (4%)  | 20<br>(87%) | 2 (9%)  | 0 (0%) | 0 (0%)  | 0 (0%)      | 0 (0%)  | 0 (0%)  | 0 (0%)  | 23    | 0.0    | 0.0  |
| Ct       | 0 (0%) | 0 (0%)  | 0 (0%)  | 0 (0%)  | 0 (0%)      | 0 (0%)  | 0 (0%) | 0 (0%)  | 1<br>(100%) | 0 (0%)  | 0 (0%)  | 0 (0%)  | 1     | 0.0    | 0.0  |
| Tt       | 0 (0%) | 0 (0%)  | 2 (40%) | 1 (20%) | 0 (0%)      | 0 (0%)  | 0 (0%) | 0 (0%)  | 1 (20%)     | 1 (20%) | 0 (0%)  | 0 (0%)  | 5     | 0.0    | 0.0  |
| Lt       | 0 (0%) | 0 (0%)  | 0 (0%)  | 0 (0%)  | 1 (50%)     | 0 (0%)  | 0 (0%) | 1 (50%) | 0 (0%)      | 0 (0%)  | 0 (0%)  | 0 (0%)  | 2     | 0.0    | 0.0  |
| TOTAL    | 1      | 4       | 3       | 4       | 53          | 9       | 0      | 1       | 2           | 1       | 0       | 0       | 78    | 0.0    | 0.0  |
| CHAMP.   | 0.0    | 0.0     | 0.0     | 0.0     | 0.0         | 0.0     | 0.0    | 0.0     | 0.0         | 0.0     | 0.0     | 0.0     | 0.0   |        |      |
| FIBA     | 0.0    | 0.0     | 0.0     | 0.0     | 0.0         | 0.0     | 0.0    | 0.0     | 0.0         | 0.0     | 0.0     | 0.0     | 0.0   |        |      |







#### **IRS vs Game**

| IRS              | TOPICS                     | li  | RS . | INIT | <b>TIAL</b> | FOOTAGE | FIN | IAL  | DURATION | PROT | OCOL |
|------------------|----------------------------|-----|------|------|-------------|---------|-----|------|----------|------|------|
| SITUATIONS       | TUPIGS                     | REF | HCC  | CCM  | ICCM        | INCO    | CCM | ICCM | AVG      | CCM  | ICCM |
|                  | <b>IRS vs COMPETITION</b>  |     |      |      |             |         |     |      |          |      |      |
| F00              | 8" Violation               | 0   | 0    | 0    | 0           | 0       | 0"  | 0    | 0        | 0    | 0    |
| F00              | Basket or not              | 0   | 0    | 0    | 0           | 0       | 0"  | 0    | 0        | 0    | 0    |
| EOQ<br>(5)       | Foul or Not                | 0   | 0    | 0    | 0           | 0       | 0"  | 0    | 0        | 0    | 0    |
| (5)              | OOB Shooter                | 0   | 0    | 0    | 0           | 0       | 0"  | 0    | 0        | 0    | 0    |
|                  | Shot Clock Violation       | 0   | 0    | 0    | 0           | 0       | 0"  | 0    | 0        | 0    | 0    |
|                  | Goaltending / Basket       | 0   | 0    | 0    | 0           | 0       | 0"  | 0    | 0        | 0    | 0    |
| L2M              | OOB                        | 0   | 0    | 0    | 0           | 0       | 0"  | 0    | 0        | 0    | 0    |
| (4)              | Shot Clock Violation &     | 0   | 0    | 0    | 0           | 0       | 0"  | 0    | 0        | 0    | 0    |
|                  | Foul away from the shooter | 0   | 0    | 0    | 0           | 0       | 0"  | 0    | 0        | 0    | 0    |
|                  | 2/3 Points Basket          | 0   | 0    | 0    | 0           | 0       | 0"  | 0    | 0        | 0    | 0    |
|                  | Act of Violence / Fight    | 0   | 0    | 0    | 0           | 0       | 0"  | 0    | 0        | 0    | 0    |
|                  | Free throw shooter         | 0   | 0    | 0    | 0           | 0       | 0"  | 0    | 0        | 0    | 0    |
|                  | Game Clock Adjust          | 0   | 0    | 0    | 0           | 0       | 0"  | 0    | 0        | 0    | 0    |
| 4 N N / TIN 4 F  | Shot Clock Adjust          | 0   | 0    | 0    | 0           | 0       | 0"  | 0    | 0        | 0    | 0    |
| ANY TIME<br>(11) | PF to UF                   | 0   | 0    | 0    | 0           | 0       | 0"  | 0    | 0        | 0    | 0    |
| ()               | UF to PF                   | 0   | 0    | 0    | 0           | 0       | 0"  | 0    | 0        | 0    | 0    |
|                  | PF to DQF                  | 0   | 0    | 0    | 0           | 0       | 0"  | 0    | 0        | 0    | 0    |
|                  | UF to DQF                  | 0   | 0    | 0    | 0           | 0       | 0"  | 0    | 0        | 0    | 0    |
|                  | DQF to UF                  | 0   | 0    | 0    | 0           | 0       | 0"  | 0    | 0        | 0    | 0    |
|                  | DQF to PF                  | 0   | 0    | 0    | 0           | 0       | 0"  | 0    | 0        | 0    | 0    |
|                  | IRS vs GAME                |     |      |      |             |         |     |      |          |      |      |



#### Regular Call vs L2M & OT Accuracy

