

FIBA Game Stats

USA vs CAN FP304 2023 U16 AMERICAS



Contents

Note about the data:	3
Global Evaluation:	3
Quality and Consistency:	4
Game – General Information:	5
General Calls Evaluation	6
Plays Situation Breakdown	6
Regular Call vs. L2M & OT Accuracy	
Accuracy by Quarter	7
Calls Summary	8
Calls by Referee	9
Calls by Zone and Position	10
Call Types by Referee	11



Note about the data:

The purpose of this report is to share OFFICIATING DATA with our referees. The intellectual property contained herein is the sole property of the FIBA Refereeing Department and must not be publicised. It is provided strictly FOR YOUR PERSONAL INFORMATION. Thank you for not sharing this information outside of the referee team.

The data and statistics presented can be modified when reviewed by FIBA Refereeing Department. The latest version of the data will be used as a basis for individual and global assessments during a competition. It will also be used to detect any deviations. The data only pertains to the calls made by the referees, whether they are negative or positive, and doesn't reflect a global assessment. This report is only one part of all the variables used by FIBA Refereeing Department to help the referees to improve and grow.

Data is useful for FIBA Officiating because it provides a means to justify the quality of our calls. Numbers are not subjective. They are unquestionable fact that can be used as compelling arguments against complaints made by:

- Teams, Delegation members, Coaches, Players.
- Media
- Other parties

Global Evaluation:

To obtain a final global assessment of referree performance during a game or competition, some non-tangible variables must be taken into consideration. Data is never an absolute within the contextof an overall assessment, but it helps. The interpretation of the data is left to the discretion of the people responsible for the evaluation.

Most importantly, data can is used to:

- Improve referees' personal officiating skills.
- Create/adapt different training methods.
- Secure FIBA standard criteria.
- Know your level compared to FIBA standard



Quality and Consistency:

FIBA's Referee Department is continuously working to improve the coordination, quality, and consistency of our work. In order to attain this goal, the following people are key:





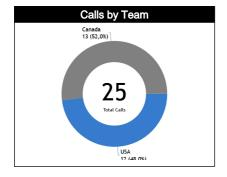
Game – General Information:

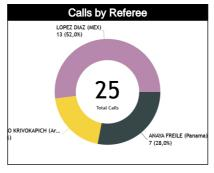
Competition		202	3 U16 AMERIO	CAS	
Game	USA				CAN
Score	118	45-13	/ 26-10 / 27-4	/ 20-9	36
Duration	00:21:24	00:21:16	00:12:51	00:15:56	01:11:27
Fouls (IRS)	8 (0)				10 (0)
		GAME INFOR	MATION		
Stage/Round		GRUPO FI	NAL		FP304
Date		17	:30 11/06/20	23	
Place			Merida		
		REFEREEING	STAFF		
ANAYA FREILE, (Panam		SELMO KRIVOKA (Argentii			' DIAZ, Jesus (MEX)
			BBB		
Referee Ins	tructor S	tand-by Referee	Instructor	Vide	o Operator
MOORE,1 (USA)	Геггу)	N/A		M	AURICIO

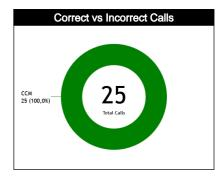


General Calls Evaluation

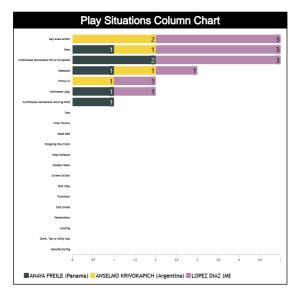
Refs	Teams			USA	118					Canad	la 36			TOTALS					
Reis	Assessment	Correct	Incorrect	Inconci.	L2M C	L2M I	L2M?	Correct	Incorrect	Inconcl.	L2M C	L2M I	L2M?	Correct	Incorrect	Inconci.	L2M C	L2M I	L2M?
сс	ANAYA FREILE, Julio Cesar (Panama)		0	0	1	0	0	3	0	0	0	0	0	7	0	0	1	0	0
U1	ANSELMO KRIVOKAPICH, Franco (Argentina)	3	0	0	0	0	0	2	0	0	0	0	0	5	0	0	0	0	0
U2	LOPEZ DIAZ, Jesus (MEX)	5	0	0	1	0	0	8	0	0	0	0	0	13	0	0	1	0	0
	TOTAL			12 (4	8%)			13 (52%)						25 (100%)					
	CORRECT		12 (48%)				13 (52%)						25 (100%)						
	INCORRECT			0				0						0					
	INCONCLUSIVE			0						0	1			0					
	L2M C			2 (8	%)					C				2 (8%)					
	L2M I			0						0				0					
	L2M?			0						0				0					







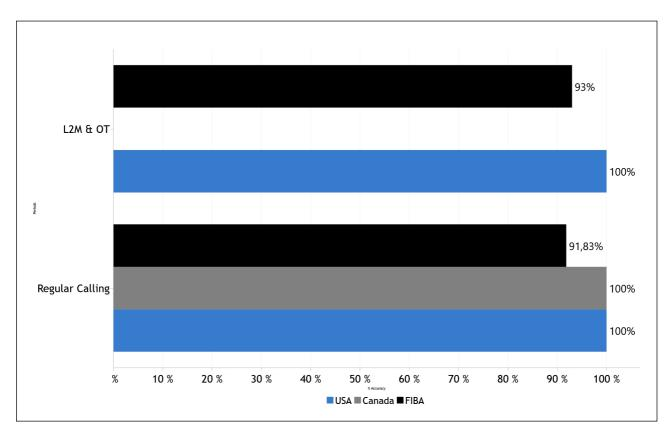
Plays Situation Breakdown



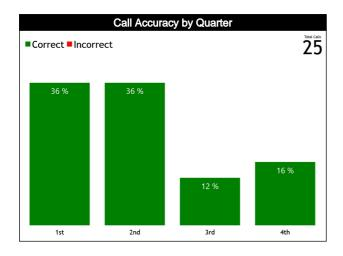
			Ρ	lay ·	Situ	atic	ns '	Tab	le								
Concepts		To	tals			AYA FR esar (F			KRIV	ANSELMO KRIVOKAPICH, Franco				LOPEZ DIAZ, Jesus (MEX)			
Concepts	Correct		Incorrect		Correct		Incorrect		Correct		Incorrect		Correct		Incorrect		
	USA	CAN	USA	CAN	USA	CAN	USA	CAN	USA	CAN	USA	CAN	USA	CAN	USA	CAN	
Continuous Movement/Drive	2	3	0	0	1	1	0	0	0	0	0	0	1	2	0	0	
Continuous	0	1	0	0	0	1	0	0	0	0	0	0	0	0	0	0	
Shot	3	2	0	0	0	1	0	0	1	0	0	0	2	1	0	0	
Manufacturing	0	0	0	0	0	0	0	0	0	0	0	0	0	0	0	0	
Dunk, Tap or Alley oop	0	0	0	0	0	0	0	0	0	0	0	0	0	0	0	0	
Landing	0	0	0	0	0	0	0	0	0	0	0	0	0	0	0	0	
Penetration	0	0	0	0	0	0	0	0	0	0	0	0	0	0	0	0	
Perimeter play	2	0	0	0	1	0	0	0	0	0	0	0	1	0	0	0	
Fast break	0	0	0	0	0	0	0	0	0	0	0	0	0	0	0	0	
Transition	0	0	0	0	0	0	0	0	0	0	0	0	0	0	0	0	
Rebound	2	1	0	0	1	0	0	0	1	0	0	0	0	1	0	0	
Post Play	0	0	0	0	0	0	0	0	0	0	0	0	0	0	0	0	
Key area action	1	4	0	0	0	0	0	0	0	2	0	0	1	2	0	0	
Screen Action	0	0	0	0	0	0	0	0	0	0	0	0	0	0	0	0	
Double Team	0	0	0	0	0	0	0	0	0	0	0	0	0	0	0	0	
Help Defense	0	0	0	0	0	0	0	0	0	0	0	0	0	0	0	0	
Stopping the Clock	0	0	0	0	0	0	0	0	0	0	0	0	0	0	0	0	
Dead Ball	0	0	0	0	0	0	0	0	0	0	0	0	0	0	0	0	
Free Throws	0	0	0	0	0	0	0	0	0	0	0	0	0	0	0	0	
Throw-in	1	1	0	0	0	0	0	0	1	0	0	0	0	1	0	0	
Toss	0	0	0	0	0	0	0	0	0	0	0	0	0	0	0	0	
Totals	11	12	0	0	3	3	0	0	3	2	0	0	5	7	0	0	

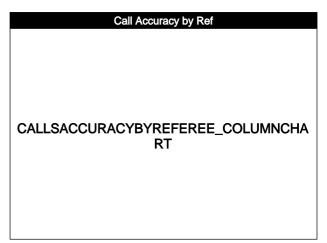


Regular Call vs. L2M & OT Accuracy



Accuracy by Quarter

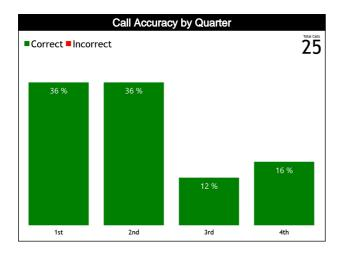


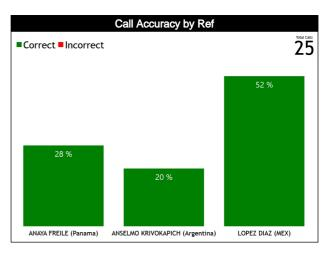


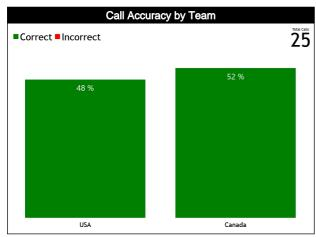


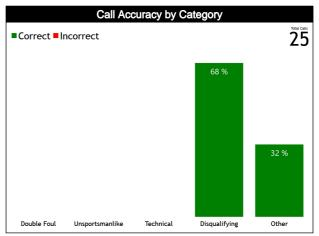
Calls Summary

Quarters	1st Qu	uarter	2nd Q	uarter	3rd Q	uarter	4th Q	uarter	То	tal
Duration	00:2	1:24	00:2	1:16	00:1	2:51	00:1	5:56	01:11:27	
Calls	4 (44%)	5 (56%)	5 (56%) 4 (44%)		1 (33%)	2 (67%)	2 (50%)	2 (50%)	12 (48%)	13 (52%)
Calls	9 (3	6%)	9 (36%)		3 (1	2%)	4 (1	6%)	25 (100%)	
Fouls	2 (33%)	4 (67%)	4 (57%)	3 (43%)	1 (33%)	2 (67%)	1 (50%)	1 (50%)	8 (44%)	10 (56%)
rouis	6 (33%)		7 (39%)		3 (17%)		2 (1	1%)	18 (72%)	
Travelling	0	0	0	0	0	0	0	0	0	0
Traveiling	()	(0)	()	()
Other Violations	2 (67%)	1 (33%)	1 (50%)	1 (50%)	0	0	1 (50%)	1 (50%)	4 (57%)	3 (43%)
Other violations	3 (4	3%)	2 (2	9%)	()	2 (29%)		7 (28%)	
Inc	0	0	0	0	0	0	0	0	0	0
IRS	()	(0	()	0		()
No Call CNC/ICNC	0	0	0	0	0	0	0	0	0	0
	()		0)	()	0	





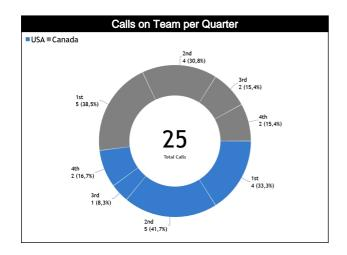


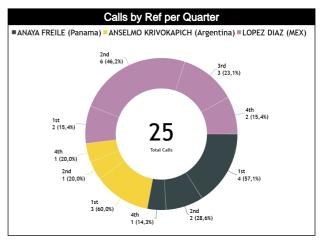




Calls by Referee

Quarters		Quarter 1				Quar	ter 2			Quar	ter 3				Quai	rter 4			TO.	ra i
3 Referees	Į	5"	1	0'	5	,	1	0'	5	•	1	0'	Ę	5'	1	0'	Las	t 2'	10	AL
ANAYA FREILE Julio Cesar	2 50%	2 50%	1 50%	1 50%	0	0	0	0	0	0	0	0	0	0	1 100%	0	1 100%	0	4 57%	3 43%
(Panama)		1 '%	_	2)%	()	Ú)	o)		0	(0	14	1 1%	14	I ŀ%	28	7 3%
ANSELMO KRIVOKAPICH	2 67%	1 33%	1 100%	0	0	0	0	0	0	0	0	0	0	1 100%	0	0	0	0	3 60%	2 40%
Franco (Argentina)		3)%	20	l)%	()	()	0)		0	20	1)%	(0	()	20	5)%
LOPEZ DIAZ Jesus	0	2 100%	3 50%	3 50%	0	0	0	0	1 100%	0	0	2 100%	0	1 100%	1 100%	0	1 100%	0	5 38%	8 62%
(MEX)		2 5%	46		()	Ú)	1 89	%		2 5%	8	1 %	8	1 %	8'	l %		3 !%
TOTAL	4 44%	5 56%	5 56%	4 44%	0	0	0	0	1 100%	0	0	2 100%	0	2 100%	2 100%	0	2 100%	0	12 48%	13 52%
IOIAL		9 5%	36		()	()	1 49	%		2 %		2 %	_	2 %	8'	<u>2</u> %	2	5

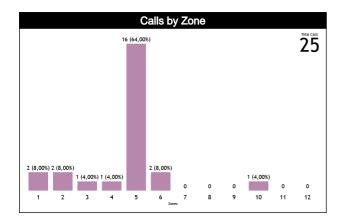


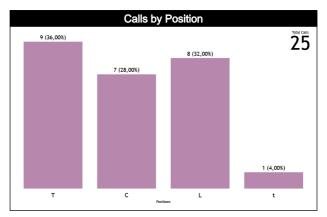




Calls by Zone and Position

Pos/Zones	Zone 1	Zone 2	Zone 3	Zone 4	Zone 5	Zone 6	Zone 7	Zone 8	Zone 9	Zone 10	Zone 11	Zone 12	TOTAL
C1	0 (0%)	0 (0%)	0 (0%)	0 (0%)	3 (100%)	0 (0%)	0 (0%)	0 (0%)	0 (0%)	0 (0%)	0 (0%)	0 (0%)	3
С3	1 (25%)	0 (0%)	0 (0%)	0 (0%)	3 (75%)	0 (0%)	0 (0%)	0 (0%)	0 (0%)	0 (0%)	0 (0%)	0 (0%)	4
T1	0 (0%)	0 (0%)	0 (0%)	0 (0%)	3 (75%)	1 (25%)	0 (0%)	0 (0%)	0 (0%)	0 (0%)	0 (0%)	0 (0%)	4
Т3	0 (0%)	2 (40%)	1 (20%)	1 (20%)	0 (0%)	0 (0%)	0 (0%)	0 (0%)	0 (0%)	1 (20%)	0 (0%)	0 (0%)	5
L4	0 (0%)	0 (0%)	0 (0%)	0 (0%)	5 (100%)	0 (0%)	0 (0%)	0 (0%)	0 (0%)	0 (0%)	0 (0%)	0 (0%)	5
L5	0	0	0	0	0	0	0	0	0	0	0	0	0
L6	0 (0%)	0 (0%)	0 (0%)	0 (0%)	2 (67%)	1 (33%)	0 (0%)	0 (0%)	0 (0%)	0 (0%)	0 (0%)	0 (0%)	3
Ct	0	0	0	0	0	0	0	0	0	0	0	0	0
Tt	0	0	0	0	0	0	0	0	0	0	0	0	0
Lt	1 (100%)	0 (0%)	0 (0%)	0 (0%)	0 (0%)	0 (0%)	0 (0%)	0 (0%)	0 (0%)	0 (0%)	0 (0%)	0 (0%)	1
TOTAL	2	2	1	1	16	2	0	0	0	1	0	0	25







Call Types by Referee

	Types/Referees		LE Julio Cesar ama)	ANSELMO KRIVO (Arge		LOPEZ DIAZ	Jesus (MEX)	то	TAL		
	CALLS	4 (57%)	3 (43%)	3 (60%)	2 (40%)	5 (38%)	8 (62%)	12 (48%)	13 (52%)		
	CALLS	7 (2	8%)	5 (2	0%)	13 (52%)	2	.5		
	FOULS	2 (40%)	3 (60%)	3 (60%)	2 (40%)	3 (38%)	5 (63%)	8 (44%)	10 (56%)		
	10023		8%)	· · · · · · · · · · · · · · · · · · ·	8%)	•	4%)		8		
	DEFENSIVE	2 (40%)	3 (60%)	3 (60%)	2 (40%)	2 (33%)	4 (67%)	7 (44%)	9 (56%)		
	DEI ENSIVE	5 (3	1%)	5 (3	1%)	6 (3	8%)	1	6		
	OFFENSIVE	0	0	0	0	1 (50%)	1 (50%)	1 (50%)	1 (50%)		
	OFFENSIVE	()	()	2 (1	00%)		2		
	DOUBLE FOUL	0	0	0	0	0	0	0	0		
	DOOBLETOOL	()	()	-	0	(<u> </u>		
FOULS	UNSPORTSMANLIKE	0	0	0	0	0	0	0	0		
Ю	O1451 OKTSIVIAI4LIKE	(<u> </u>	()		0	(Ō		
	TECHNICAL	0	0	0	0	0	0	0	0		
	TECHNICAL	Ö		·)		0		<u> </u>		
	DISQUALIFYING	2 (40%)	3 (60%)	3 (60%)	2 (40%)	2 (33%)	4 (67%)	7 (44%)	9 (56%)		
	DISQUALII TING	5 (3	1%)	5 (3	1%)	6 (3	8%)	16			
	OTHER	0	0	0	0	1 (50%)	1 (50%)	1 (50%)	1 (50%)		
	OTHER)	ļ)		00%)		2		
	VIOLATIONS	2 (100%)	0	0	0	2 (40%)	3 (60%)	4 (57%)	3 (43%)		
	VIODATIONS	2 (2	9%)	()	5 (7	(1%)		7		
NS	TRAVELING	0	0	0	0	0	0	0	0		
TI0	HOWEEING	(?	()	1	0	(<u> </u>		
VIOLATIONS	OTHER	2 (100%)	0	0	0	2 (40%)	3 (60%)	4 (57%)	3 (43%)		
>	OTTLEK		9%))		(1%)	7			
	IRS	0	0	0	0	0	0	0	0		
	- 1165)	()		0	Ö			

